
#### R-Panel/PBR-Panel

Heavy-duty strength you can count on.



R-Panel/PBR-Panel is a low slope metal roof and wall panel with 1.25" high ribs at 12" apart. R-Panel/PBR-Panel installs quickly and cost efficiently on slopes as low as 1:12 - it's our most popular panel chosen for commercial and agricultural use.



#### **Design & Size**

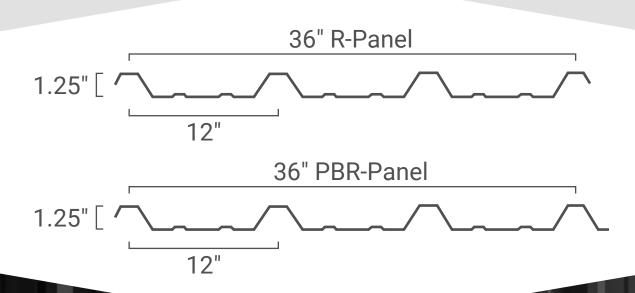




We manufacture R-Panel/PBR-Panel custom cut to the inch per your specifications. Any length is available from 3' up to 45'.

R-Panel/PBR-Panel's design features four 1.25" high ribs, spaced 12" on center. PBR-Panel has a purlin bearing rib that makes stitch screws easier to install on roofs.

Thickness options include 26 and 24 gauge standard and 22 gauge optional.





### **Warranty & Finish**



R-Panel/PBR-Panel is available in SMP painted, Kynar 500® PVDF painted, and non-painted Galvalume. Unpainted Galvalume is popular for commercial roofs, while the painted options are popular for roofs and walls of commercial and general-purpose buildings.

Painted systems carry a 50 year paint warranty, 50 year substrate warranty, and 30 year fade/chalk warranty. Unpainted systems carry a 45 year warranty.



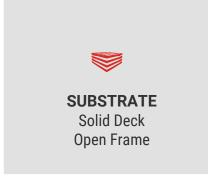
#### **Purpose & Use**

R-Panel/PBR-Panel is the Super-Duty® contender of metal roof and wall systems. Built with high tensile steel and well built trapezoidal ribs, there are few jobs too tough for this rugged panel.

Whether you choose R-Panel/PBR-Panel for its ability to handle slopes as low as 1:12 or open framing spans as far as 5'-7' apart, R-Panel/PBR-Panel lives up to the demands you place on it.

R-Panel/PBR-Panel is most chosen for commercial and industrial roofs and walls, though it blends in well in most architectural design.









#### INTENT Commercial Industrial



## CATEGORY Through Fastened Panel Commercial Panel



Metal Roofing Manufacturer bestbuymetalroof.com

## Inspiration

























# PEOPLE



## **MAKE**





## THE





DIFFERENCE